Welcome!

Quarterly update Q2 2022



Press of the negative kind - "Wall Street's worst half-year since 1970"



MARKETS | U.S. MARKETS

S&P 500 Posts Worst First Half of Year Since 1970

Stocks fell to wrap up a grueling second quarter

Global markets post worst first-half performance in decades - as it happened

MARKETS

This was the worst first half for the market in 50 years and it's all because of one thing — inflation

PUBLISHED THU, JUN 30 2022-1:53 PM EDT | UPDATED THU, JUN 30 2022-10:06 PM EDT







Press of the negative kind - "Inflation and higher interest rates"

Jurisdiction	Jan 2022 Inflation	May 2022 Inflation	Jan 2022 Policy Rate	Jun 2022 Policy Rate
UK	5.50%	9.10%	0.25%	1.25%
U.S.	7.50%	8.60%	0.00%-0.25%	1.50%-1.75%
Euro Area	5.10%	8.10%	0.00%	0.00%
Canada	5.10%	7.70%	0.25%	1.50%
Sweden	3.90%	7.20%	0.00%	0.25%
New Zealand	5.90%	6.90%	0.75%	2.00%
Norway	3.20%	5.70%	0.50%	1.25%
Australia	3.50%	5.10%	0.10%	0.85%
Switzerland	1.60%	2.90%	-0.75%	-0.25%
Japan	0.50%	2.50%	-0.10%	-0.10%

Raising interest rates is the wrong solution to the inflation problem, analyst says

PUBLISHED MON. JUL 4 2022-9:38 PM EDT

Su-Lin Tan @SULIN TAN





STRATEGIES

How Do Higher Interest Rates Bring Down Inflation?

Our columnist is responding to readers' questions. This week, he focuses on inflation, with the help of a bond maven and a Nobel laureate.





A strong team of experts

THREE ACTIVE PARTNERS for over 10 years

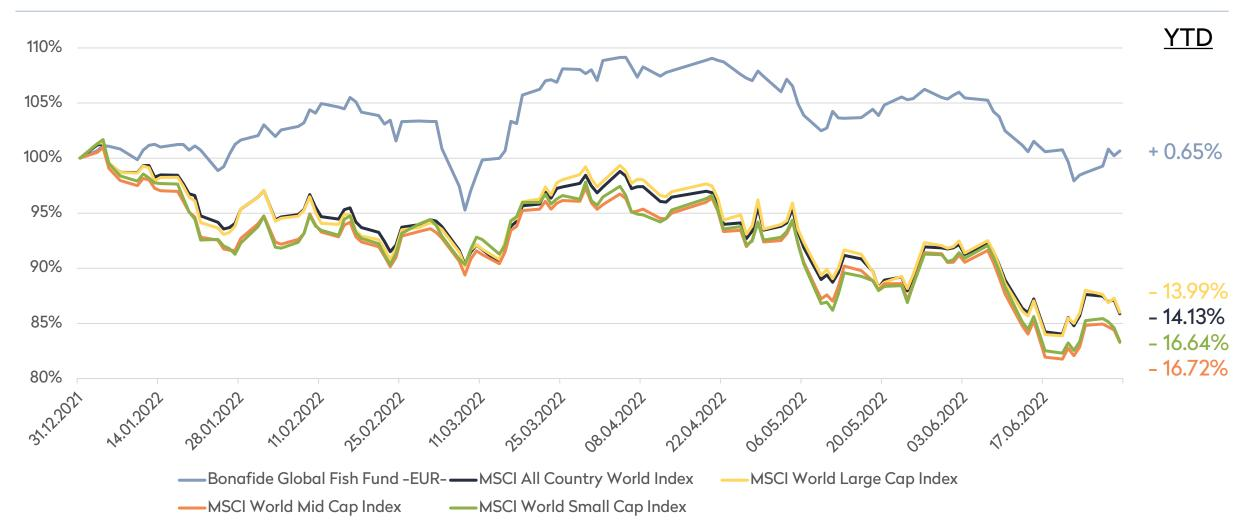




A TEAM OF ANALYSTS WITH A LOT
OF KNOW-HOW
the team was expanded further

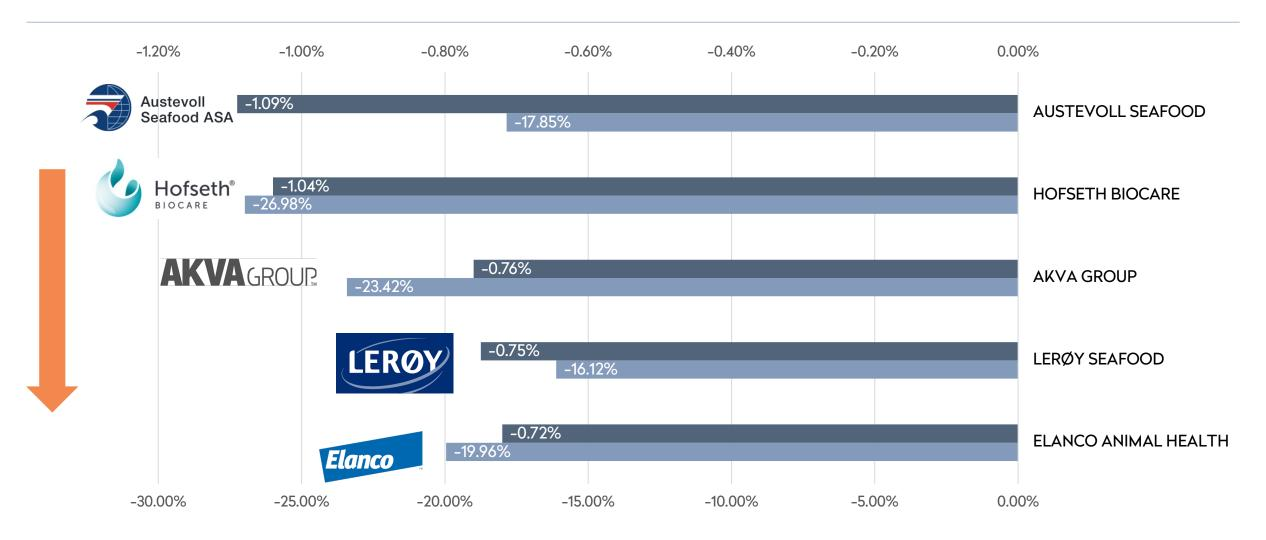


The Bonafide Global Fish Fund swims against the stream





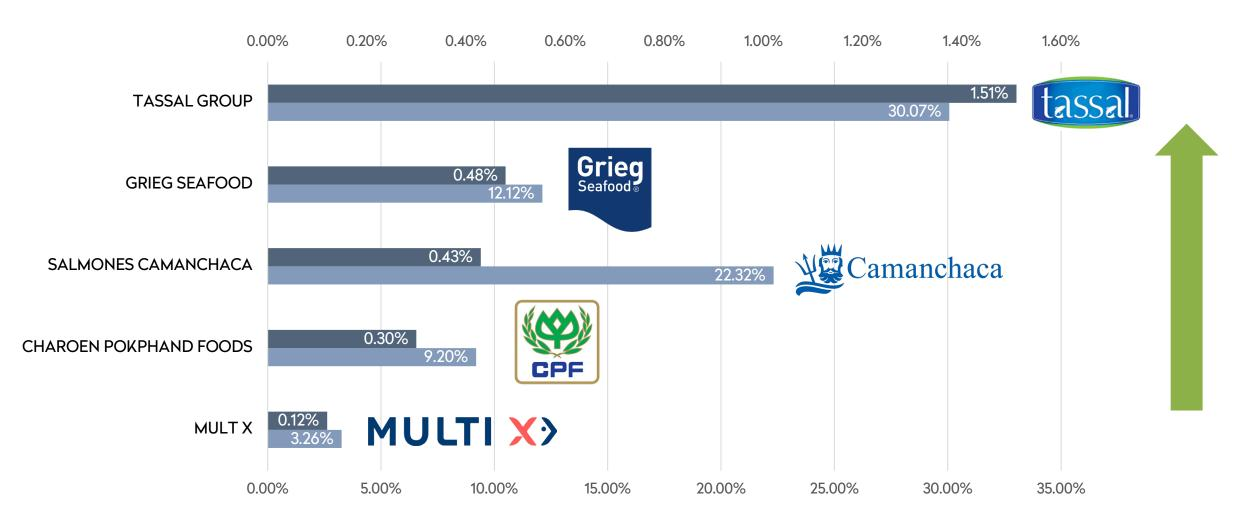
Worst Performers







Best Performers

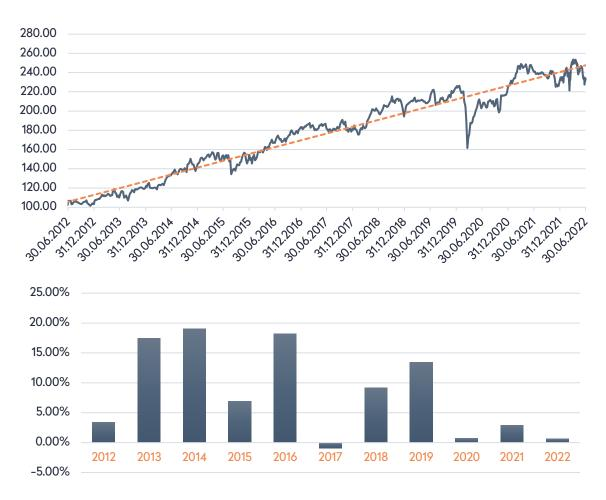




A superb satellite

Historical performance EUR tranche

	Jan	Feb	Mar	Apr	May	Jun	Jul	Aug	Sep	Oct	Nov	Dec	Year
2022	2.05	1.29	3.55	0.34	-1.91	-4.47							0.65
2021	1.26	4.62	4.05	-0.88	-2.41	0.09	-0.59	0.39	-1.99	2.63	-3.17	-0.82	2.90
2020	-1.36	-5.23	-17.87	12.54	5.69	-0.99	0.35	4.04	-2.72	-3.59	8.95	4.35	0.68
2019	5.42	0.91	-0.16	0.60	-1.42	1.47	3.23	-4.52	2.94	-0.84	4.04	1.46	13.49
2018	-1.57	2.35	-0.16	6.14	3.8	-0.25	0.27	1.74	3.17	0.62	0.10	-6.84	9.17
2017	0.72	1.36	-1.68	-1.16	1.71	-1.54	-0.33	-0.52	1.44	2.48	-4.60	1.41	-0.94
2016	-1.38	-0.07	3.96	2.46	2.47	0.41	3.20	-1.49	2.00	3.96	-0.40	1.96	18.24
2015	4.88	-0.27	0.65	0.25	2.65	-2.06	-1.41	-11.21	5.13	3.97	6.84	-1.44	6.90
2014	-0.9	-0.06	1.45	1.92	5.13	1.69	2.83	1.78	-0.31	4.59	-0.47	0.09	19.03
2013	5.08	4.19	-0.83	-0.56	3.21	-4.53	-0.19	-2.65	10.25	0.42	1.84	0.78	17.45
2012						2.28	0.72	2.89	-2.26	2.04	-3.10	0.95	3.40





The facts speak for themselves

Market Yields	Global Fish Fund	MSCI World	Food-Multis (Ø)
Price-Earnings-Ratio expected 2022	13.85	16.90	21.96
Dividend Yield expected	3.04%	2.34%	2.61%
EV/EBITDA	9.99	12.14	13.98
P/B	1.62	2.69	3.93

Source: Bloomberg Juni 2022

- MSCI World: World equity index ETF comprising developed and emerging markets (Bloomberg ticker: ACWI US)
- Food-Multis: Companies with a market capitalization of over 5,000 million, which are active in the consumer staples sector and are actively traded on the stock exchange.



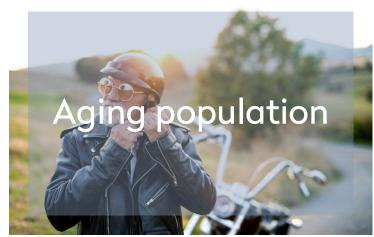
Global macro trends















The industry finally meets again




Hot topics at the North Atlantic Seafood Forum:

- New technology for fish farming
- Land-based or offshore?
- Farming of new species
- Price development for proteins
- Commodity inflation

LINDA LITLEKALSØY AASE, CEO of SalMar presents at the NASF in Bergen.

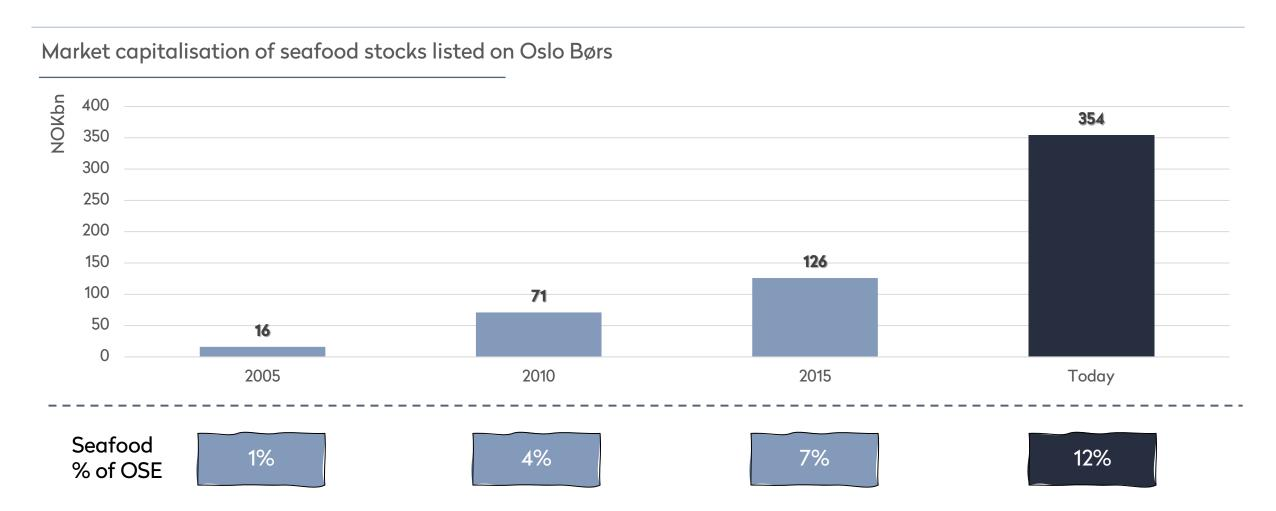


On-site visit and numerous interesting exchanges





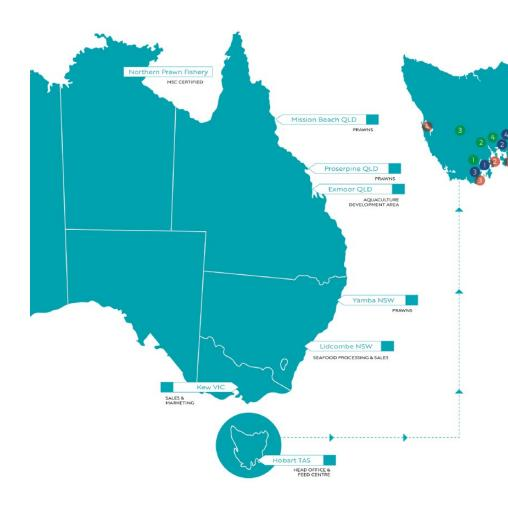
Seafood is an important sector on the Oslo Stock Exchange







Merger & Acquisition: Tassal Group



Australian seafood company with salmon farming in Tasmania and shrimp farms in Western Australia as well as downstream activities

Business figures since COVID-19 heavily burdened by high logistics costs for export (few international flights from Australia) → recovery within reach

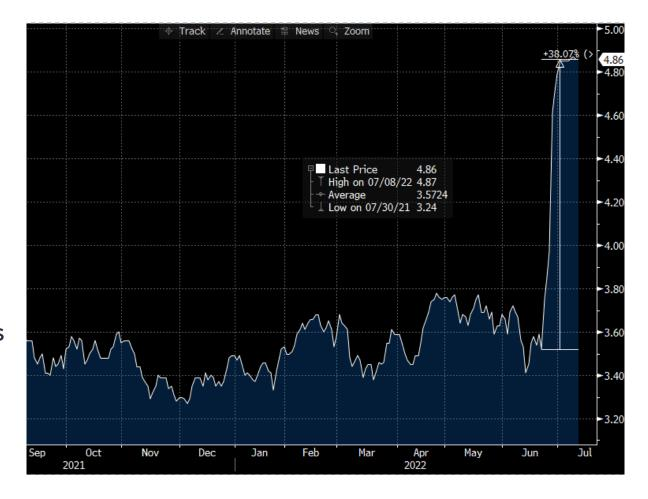
Second pillar with shrimp business under construction; investment costs spent; period of high cash flows begins

Source: Tassal Group, Investor Presentation



Merger & Acquisition: Tassal Group

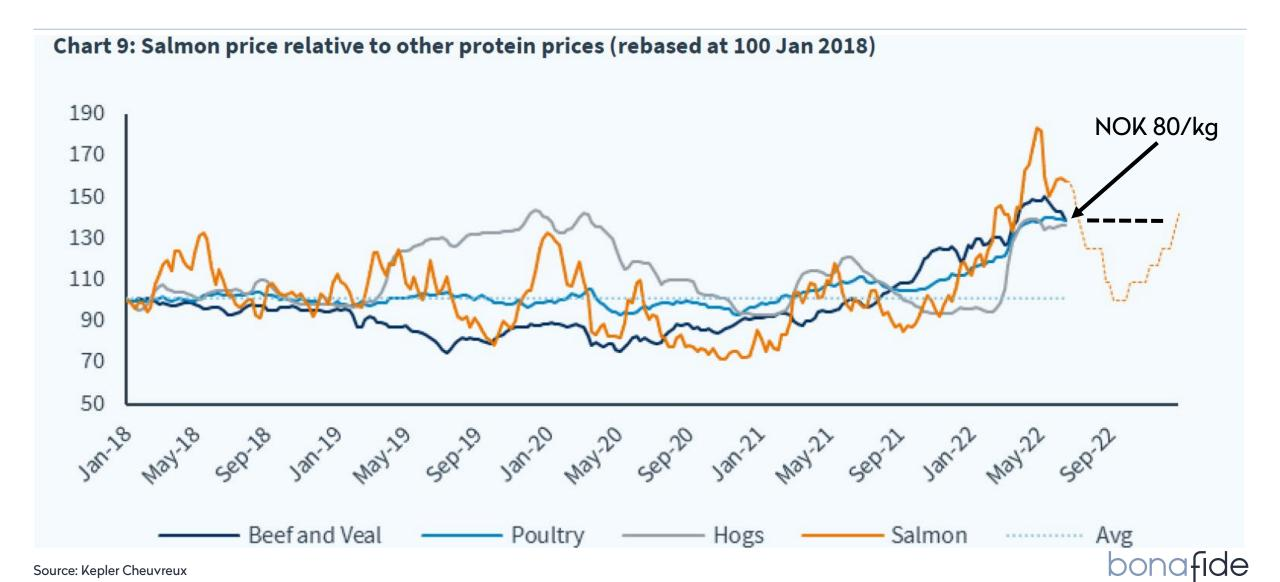
- 5% position in Global Fish Fund since August 2021 (switch from acquisition proceeds of Huon Aquaculture).
- Purchase offer(s) from Canadian seafood company Cooke Inc.
- Given the growth options (shrimp) as well as the earnings recovery (post-COVID), Tassal's board also rejected the third offer at \$4.85 per share as too low



Source: Bloomberg



Prices of animal proteins





SFDR requires classification of funds' sustainability strategy

Article 6

Sustainability risks are integrated into investment decisions

Article 8

 Promotes environmental or social characeristics

Article 9

Has sustainable investments as its objective

MiFID II requires classification of investors' sustainability preferences

Min. principle adverse impacts

 Funds considering significant adverse impacts


Sustainable investments

• Funds with a minimum share of sustainable investments as defined by SFDR Art. 2 No. 7

Taxonomy alignment

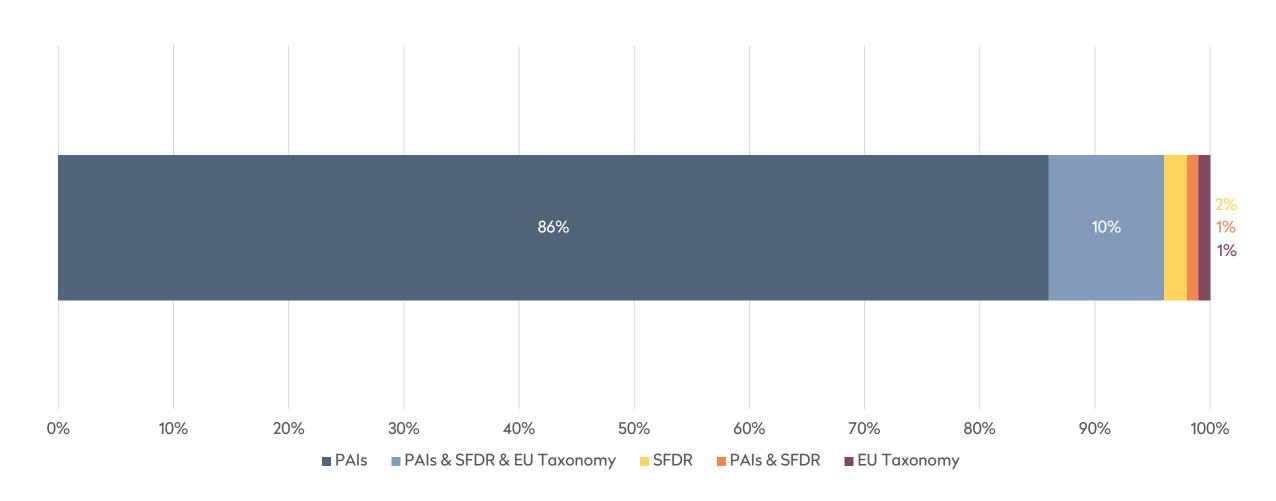
 Funds with a minimum alignment with the EU Taxonomy

SFDR and MiFID II classifications don't match





86% of German funds rely only on PAIs to comply with MiFID II







Results for climate-related PAIs

Official PAIs	(Un)official metrics	Mandatory	Assessment
GHG emissions	Scope 1 GHG emissions	Yes	Market perform
GHG emissions	Scope 2 GHG emissions	Yes	Market perform
GHG emissions	Scope 3 GHG emissions	Yes	Outperform
GHG emissions	Total GHG emissions	Yes	Outperform
Carbon footprint	Scope 1+2+3 per Mio EUR Enterprise Value	Yes	Outperform
		Yes	·
GHG intensity of investee companies	Emissions Intensity - Scope 1, 2 & 3 Emissions (EUR)		Outperform
Exposure to companies active in the fossil fuel sector	Fossil Fuel - Involvement (PAI)	Yes	Outperform
Share of non-renewable energy consumption and production	Energy use - Coal/nuclear/unclear energy sources	Yes	Outperform
Share of non-renewable energy consumption and production	Non- renewable energy consumption	Yes	Market perform
Share of non-renewable energy consumption and production	Non- renewable energy production	Yes	Outperform
Energy consumption intensity per high impact climate sector	Energy consumption intensity (GWh/mEUR)	Yes	Depends on sector
Emissions of air pollutants	Total air emissions (Metric tonnes)	No	Outperform
Investments in companies without carbon emission reduction initiatives	Companies without Carbon Emission Reduction initiatives	No	Outperform



Results for environmental PAIs

Official PAIs	(Un)official metrics	Mandatory	Assessment
Activities negatively affecting biodiversity-sensitive areas	Companies negatively affecting biodiversity-sensitive areas	Yes	Outperform
Activities negatively directing blodiversity-sensitive dieds	Companies negatively affecting bloadversity-sensitive dieds	163	Outperionn
Emissions to water	COD emissions	Yes	Outperform
Hazardous waste ratio	Hazardous waste	Yes	Outperform
Water usage and recycling	Freshwater use intensity (cubic metres per Mio EUR of revenue)	No	Market perform
Investments in companies without water management policies	Lack of water management policies	No	Market perform
Non-recycled waste ratio	Total waste	No	Outperform
Natural species and protected areas	Controversies affecting threatened species	No	Outperform

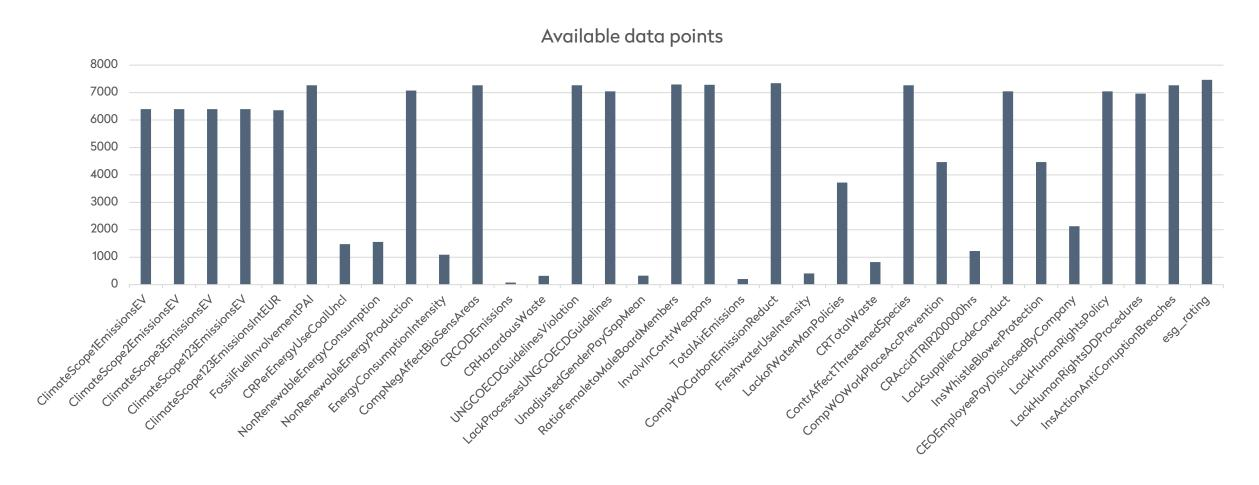


Results for social PAIs

Official PAIs	(Un)official metrics	Mandatory	Assessment
Violations of UN Global Compact principles and OECD Guidelines for Multinational Enterprises	UNGC / OECD Guidelines Violation	Yes	Outperform
Lack of processes and compliance mechanisms to monitor compliance with UN Global Compact principles and OECD Guidelines for Multinational Enterprises	Lack of processes monitoring UNGC and OECD Guidelines compliance	Yes	Outperform
Unadjusted Gender Pay gap	Unadjusted Gender Paygap (mean)	Yes	No data
Board gender diversity	Ratio of female to male board members	Yes	Outperform
Exposure to controversial weapons (anti -personnel mines, cluster munitions, chemical weapons and biological weapons)	Controversial weapons involvement (APM, CM, Bio, Chem)	Yes	Outperform
Investments in companies without workplace accident prevention policies	Companies without workplace accident prevention policies	No	Outperform
Rate of accidents	Total recorded incident rate per 200.000 working hours	No	Underperform
Lack of a supplier code of conduct	Lack of a supplier code of conduct	No	Market perform
Insufficient whistleblower protection	Insufficient whistleblower protection	No	Outperform
Excessive CEO pay ratio	CEO / Median Employee pay ratio	No	Market perform
Lack of a human rights policy	Lack of a human rights policy	No	Market perform
Lack of due diligence	Lack of human rights due diligence procedures	No	Underperform
Cases of insufficient action taken to address breaches of standards of anti-corruption and anti-bribery	Insufficient action taken to address anti-corruption breaches	No	Outperform

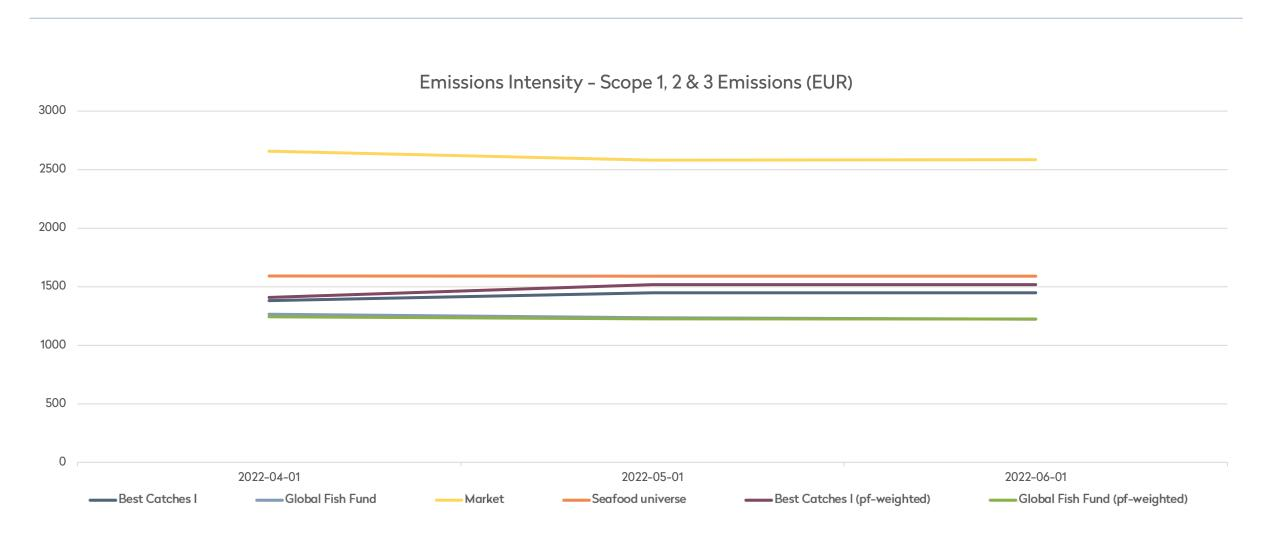


1) Data availability can be an issue for select PAIs



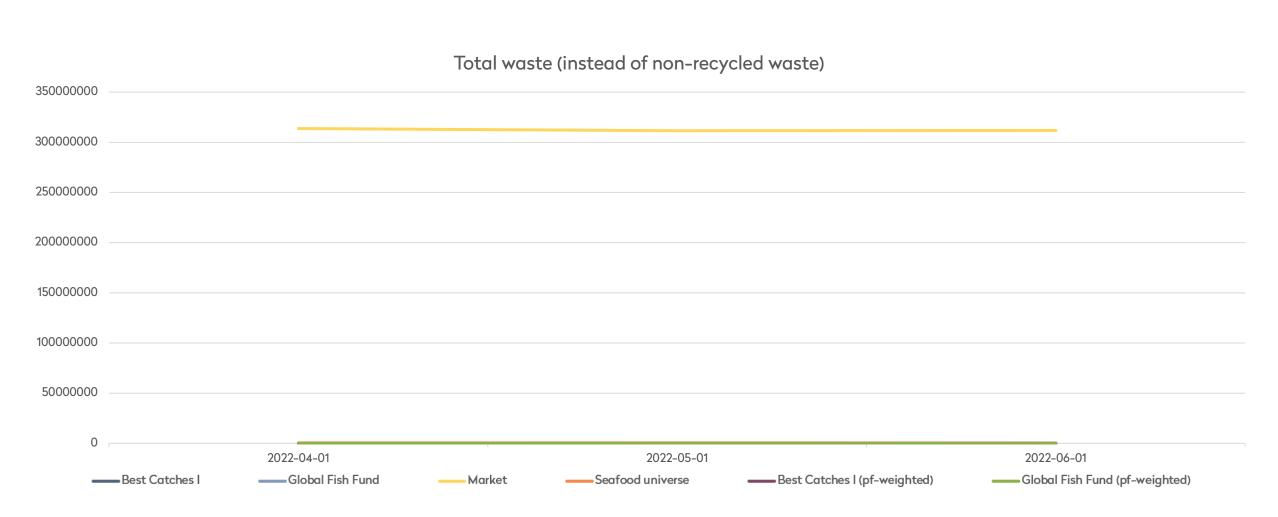


2) An absolute benchmark might be more suitable sometimes



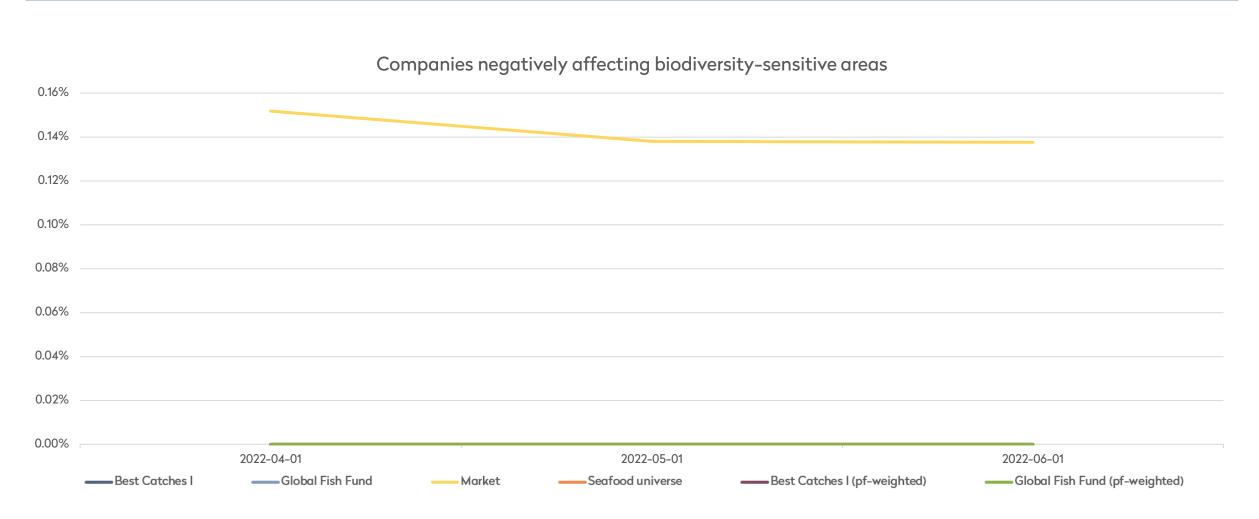


3) Be wary of unofficial metrics



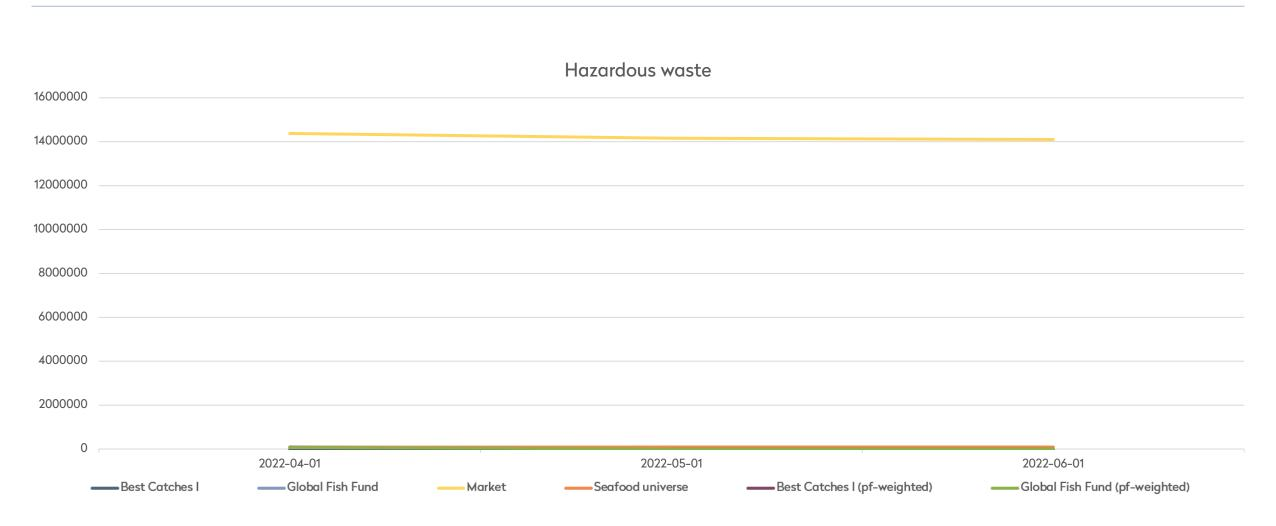


4) Official metrics require second guessing, too





5) Comparing different sectors with each other may be misleading






Outlook

- Engage portfolio companies on metrics where they underperform
- © Get a better grasp on climate-related PAIs by publishing a TCFD report
- Fine tune the benchmarking system
- Fill in the European ESG Template
- Upload the PAIs to our website




The Bonafide Global Fish Fund offers you in a challenging market environment...

- ... active management by experienced managers who have been working in the sector for more than 10 years.
- ... an attractively valued portfolio in a **strongly growing market**, which will receive even more attention in the coming years.
- ... a young and fragmented industry in which there will be further M&A transactions.
- ... defensive equity investments that offer inflation protection.
- ... investing in a **healthy protein** that has clear **efficiency advantages** over its peer group.
- ... a **sustainable investment** that helps to supply the world's growing population with healthy proteins.
- \odot ... a **topic that is easy to understand**, but which affects all people in this world \rightarrow **feeding the world**



Q&A



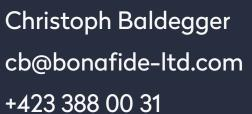


Contact

Bonafide Wealth Management AG
Höfle 30
9496 Balzers
Liechtenstein

+423 388 00 30 info@bonafide-ltd.com







Marco Berweger

mb@bonafide-Itd.com

+423 388 00 34

Legal notices

No offer

The information contained in this publication does not constitute a solicitation, offer, or recommendation to acquire or sell investment instruments, conduct other transactions or to enter into any form of legal transaction. The information in this publication shall not represent any guidance for decisions. Please consult a qualified expert before making any investment decisions.

Sales restrictions

The content of this publication is not intended for persons subject to a legal system which forbids the publication of or access to the investment funds listed (due to the nationality of the affected person, their place of domicile or other reasons). Persons in possession of this publication should inform themselves of any potential restrictions and comply with these. In particular, the units of the investment funds described in this publication have not been registered in accordance with the United States Securities Act of 1933; accordingly, fund units may not be offered, sold, resold or transferred, directly or indirectly, in or into the United States of America, nor to or for the account or benefit of citizens in the United States or persons residing in the Unit-ed States, corporations or other legal entities organised or administered under the laws of the United States, except in combination with a transaction that does not violate this law. The term "United States" comprises the United States of America, all of its state, territories and possessions, as well as all areas subject to its jurisdiction.

Risk warning

Please note that the value of an investment can both increase and decrease. Past performance is no indication of the future performance of investments. Foreign currency investments are subject to additional currency fluctuations. High-volatility investments can be subject to extreme market fluctuations. These market fluctuations may amount to the value of the invested amount or even surpass this. The preservation of invested capital therefore cannot be guaranteed.

Fund documents

The acquisition of investment funds should take place after carefully reviewing the corresponding sales prospectus and previous annual report (and semi-annual report if this is up to date) along with the usual legally applicable documents (regulations and contract conditions, statues and simplified prospectus if applicable). These documents can be obtained free of charge for the investment funds in Liechtenstein listed in this publication from the IFM, Independent Fund Management AG, Landstrasse 30, 9494 Schaan or from Bonafide Wealth Management AG, Höfle 30, 9496 Balzers.

No insurance or guarantee

All information provided by Bonafide Wealth Management AG is com-piled with the greatest care. The information and opinions published are provided by Bonafide Wealth Management AG from reliable sources. Nevertheless, Bonafide Wealth Management AG accepts no liability for the accuracy, completeness and relevance of the information contained in this publication. The content is subject to change at any time, with Bonafide Wealth Management AG under no obligation to update previously published information.

Additional information

Additional information about our publications is available at www.bonafide-ltd.com. We will also be happy to provide additional information free of charge in paper format.

Responsible for the creation of this publication

Bonafide Wealth Management AG, Höfle 30, 9496 Balzers, Liechtenstein

